Ecotoxicity of biochars from organic wastes focusing on their use as soil ameliorant

Viktória Feigl, Mónika Molnár, Éva Ujaczki, Orsolya Klebercz, Ildikó Fekete-Kertész, Mária Tolner, Emese Vaszita, Katalin Gruiz

Budapest University of Technology and Economics, Department of Applied Biotechnology and Food Science Address: 1111 Budapest Műegyetem rkp. 3., Hungary, E-mail: vfeigl@mail.bme.hu

Introduction

Biochar is the product of thermal degradation of organic waste materials by pyrolysis. It may improve soil fertility, as well as other ecosystem services and sequester carbon to mitigate climate change. The feedstock affects several biochar properties with agronomic implications, including ash content, the H/C ratio, surface area and ion exchange (Lehmann and Joseph, 2009). In spite of the positive effects on the soil, increasing attention is paid on biochar contamination with PAHs and trace metals, therefore posing a potential threat to the environment, a fact confirmed by ecotoxicity tests (Oleszczuk *et al.*, 2013).

List of biochars based on feedstock

Grain husks and paper fibre sludge (A1)
A1 post treated with stone powder and compost (A2)
A1, digestate and minerals: stone powder, P and Fe (A3)

A3 post treated with organic liquid (A4)
Wood screenings (B1)
Wood screenings (B1)
Wiscanthus (B2)
Vine (B3)
Black cherry (B4)
Straw (B5)
HazeInut shells (B6)
Meadow (B7)
Natural biomass (B8)
Spelts mixed with paper (2:1) (B9)

<u>Aims</u>

This study has the aim to assess the biological and ecotoxicological properties of 13 biochars from two producers and to recommend the best fitting biochar for improvement of the quality of sandy soils.

Selected results

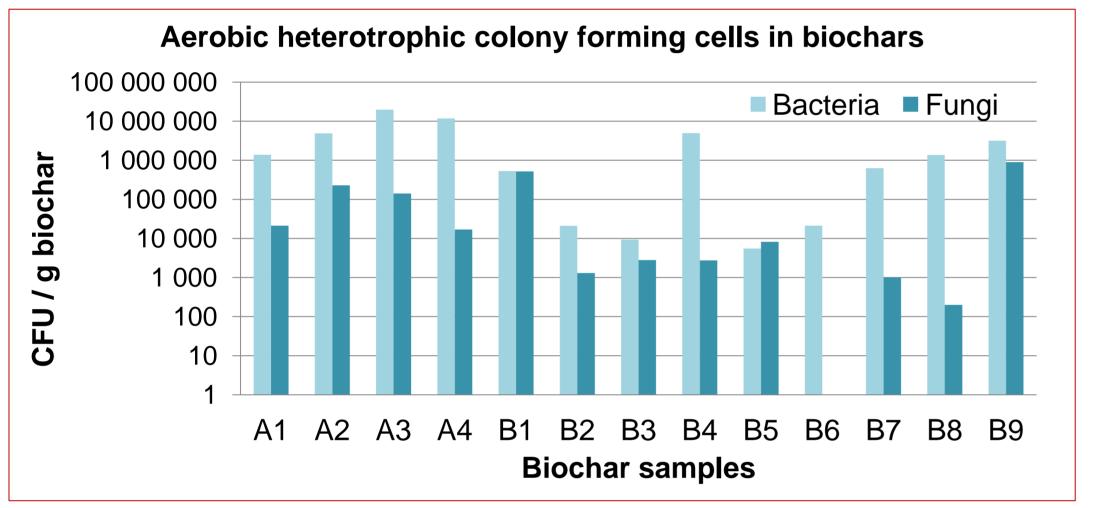



Figure 1. CFU in biochars determined by plate count method

White mustard growth on 10% biochar in sandy soil

Made in PYREG[®] type pyrolyzer, "A" at 450–500 °C for 20 min., "B" at 600–700 °C for 15 min.









Ranking and conclusions

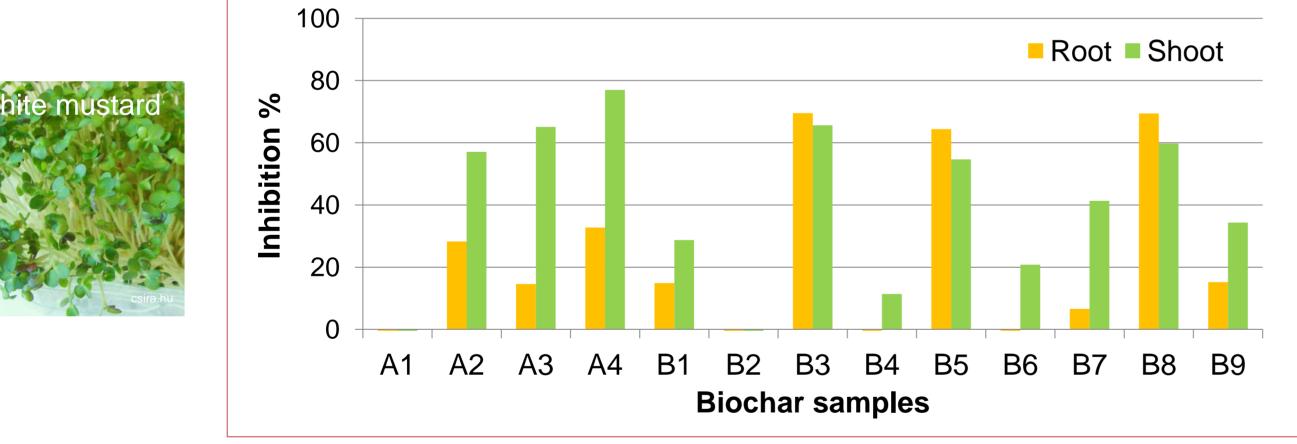


Figure 2. White mustard (Sinapis alba) root and shoot growth inhibition on sandy soil mixed with 10 weight% biochar. Calculated for sandy soil as control.

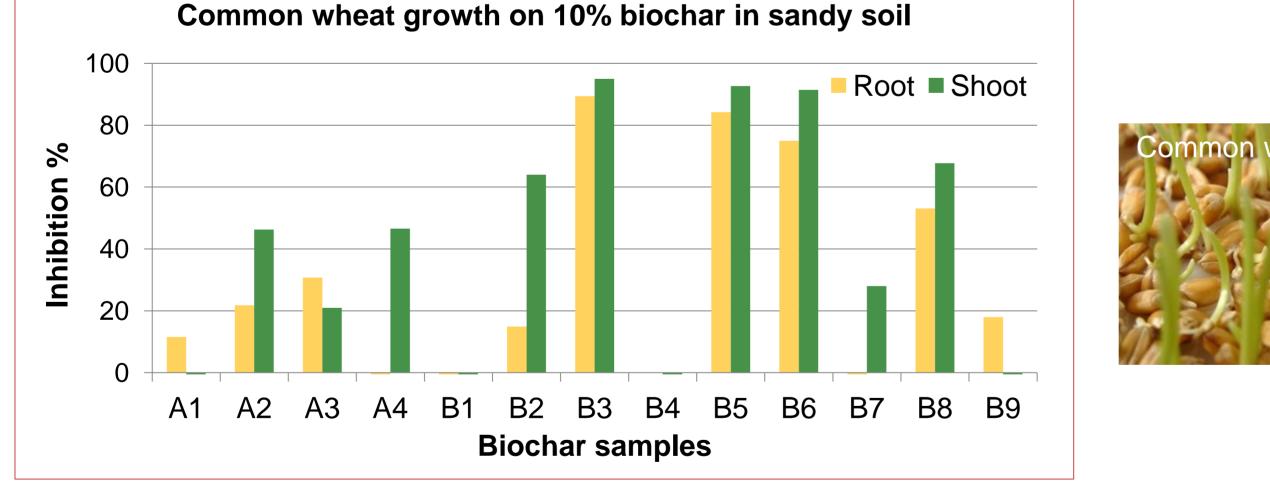


Figure 3. Common wheat (*Triticum aestivum*) root and shoot growth inhibition on sandy soil mixed with 10 weight% biochar. Calculated for sandy soil as control.

Collembola mortality on biochars



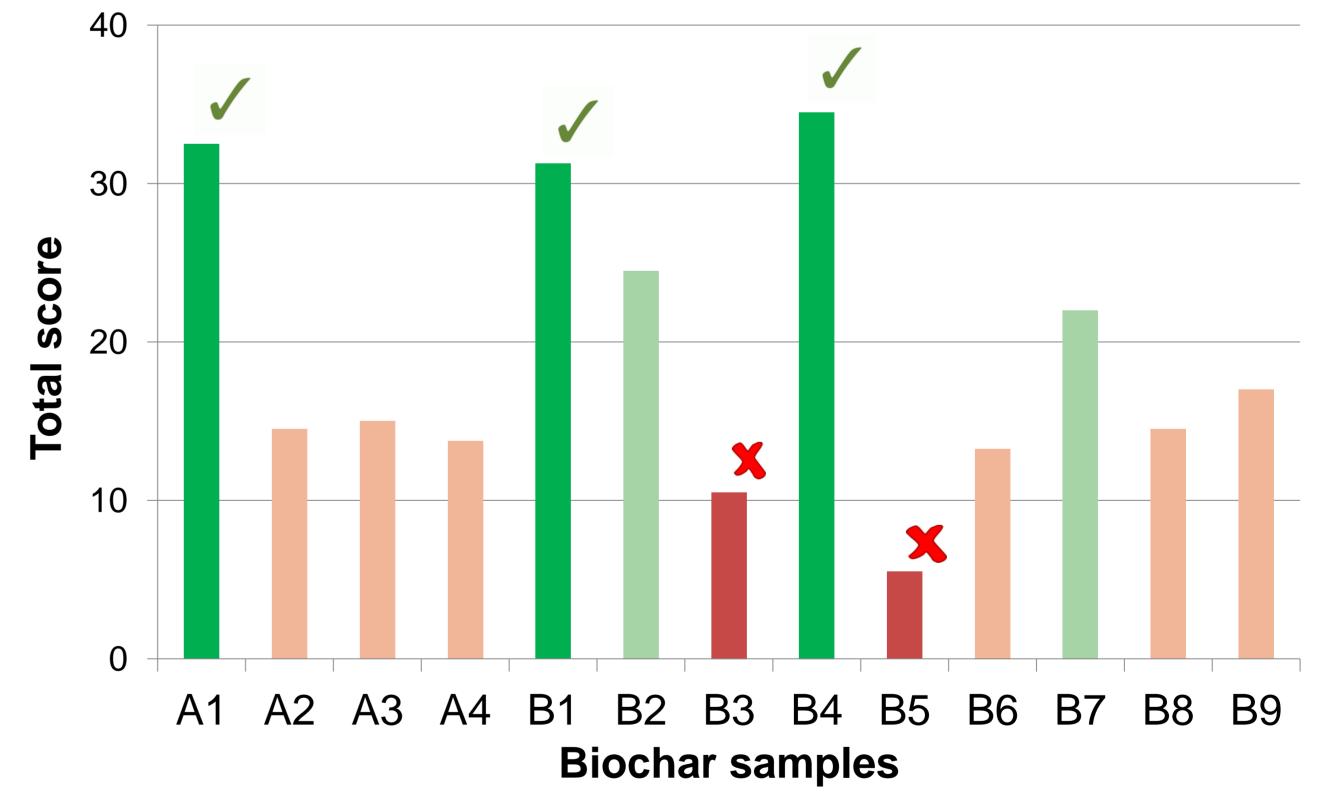


Figure 5. Total score for the tested biochars based on ten selected properties. (-)5 – (+)5 points for each tested property. Higher total score indicates better performance.

Based on the created scoring system it was confirmed that physical, chemical, biological (Fig. 1) and ecotoxicological (Fig. 2–4)

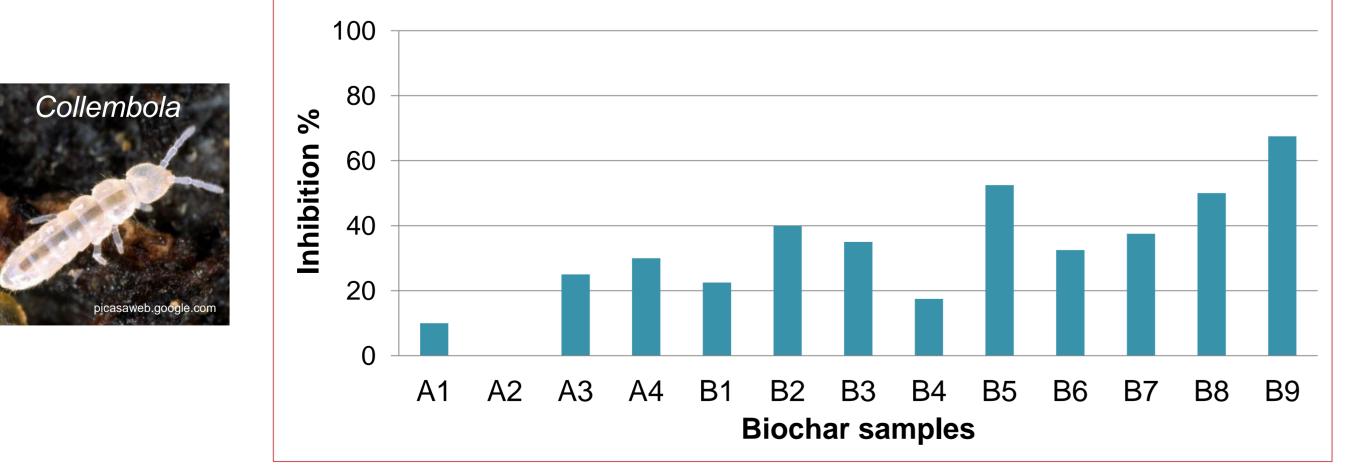


Figure 4. Collembola (Folsomia candida) mortality on biochars. Control: sandy soil.

<u>References</u>

 Lehmann J. and Joseph, S. 2009. Biochar for Environmental Management: Science and Technology, J. Lehmann, S. Joseph (Eds.), Earthscan, London (2009), pp. 1–12
 Oleszczuk P, Josko I, Kusmierz M. 2013. Biochar properties regarding to contaminants content and ecotoxicological assessment. J. of Hazardous Materials, 260, 375–382 properties of the assessed 13 biochars depend greatly on the pyrolyzed feedstock type (Fig. 5). The biochars from grain husk and paper fibre sludge, wood screenings and black cherry had the most favourable properties (eg. habitat for microbes, no toxic effect on test plants and animals, toxic element content under limit value, alkaline pH, water holding capacity >100%) regarding their application as soil ameliorant in sandy soils. Therefore as the next step of our experiments we will apply these biochars in soil microcosms and field plots for the improvement of sandy soils.



The work was carried out in the frame of the "Terra Preta" project, registration number HU09-0029-A1-2013 supported by the Norway Grants within the "Green Industry Innovation Program" of the Norwegian Financial Mechanism.